DYNASCOPE



FUKUDA DENSHI reserves the right to change specifications without notice.



FUKUDA DENSHI CO., LTD. 39-4, Hongo 3-chome, Bunkyo-ku, Tokyo 113-8483, Japan Tel: +81-3-5684-1455 Fax: +81-3-3814-1222 www.fukuda.com

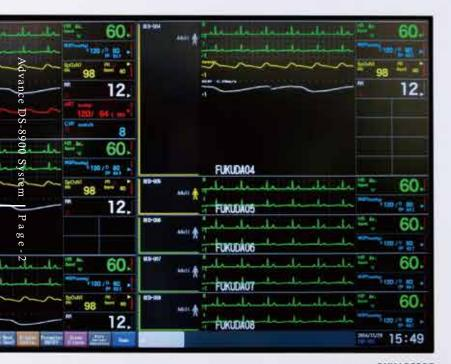
Distributed by:

Central Monitor DS-8900 System



Multi-display configuration

LC-8026T 26 in ch



Mans Silence Home

DS-8900 system DYNASCOPE

FUKUDAO

<td

Aure Discoil Itions

DS-8900 cystem DYNASCOPE



Instant clarity of information at your finger tips

Advance DS-8900 System

gility

Safety Performance

Effortlessly powerful

Full HD, 2 6 inch wide LCD

With a wide LCD with high resolution 1920x1080 pixels screen. It can display a maximum of 32 beds.

Multi-display Configuration

Using 2 screens allows more information to be displayed, offering up to 32 beds configuration. You can also have a variety of display layout to suit your environment.

Share the bedside layout

The individual screen will display the same information as the bedside monitor.

120 hours (5 days) of continuous waveforms and parameter recording

Using the latest high-speed storage device, you can smoothly review the waveforms and parameters stored anytime.



is and parameter recording moothly review the waveforms and



A screen that utilises its full HD 26 inch wide potential. It is possible to extend the display configuration with a second screen.



Shows the same information as in the bedside With the extended display, multiple configurations are possible. monitor using half the screen. FUKUDA Line Solue Antinian EDER Buch/here

1 Team Nursing Function

CH6002 LX. ROOM-103

ID-00000002

TCON04 ROOM-104

ID-00000003

Adu

Aduli

The monitor supports the medical team with different colours for each nursing team. Up to 8 teams and colours can be set.

2 Information Area You can find out efficiently all the patient information.

₽	[Symbols are displayed in the information area for each bed]										
	Symbols	Meaning									
∱ nt	HUX EXTR	HLX bed/LX bed When using telemetry, it shows if the patient is on a HLX module or a LX series telemetry transmitter.									
8	8	Nurse call \Rightarrow Nurse call setting is displayed when enabled.									
Ϋ́	<u>e</u>	Pacemaker → Shows if the patient has a pacemaker or not.									
	* **	Patient Classification Shows the patient classification (adult/child/neonate).									
nt	Third	Printing/Cancel → Start/Stop the printing.									

3 Depending on the alarm severity, the background colour is different Because it does not interfere with the waveform and parameter, it supports the patient emergency management.



Henu Zoon Numeric Data Arrhythmia Relearn

Information on the individual patient area can be clearly seen and supports for emergency management and operational efficiency. It prevents missing any alarms by showing up a pop up alarm history. And it also shows when the battery transmitter low.

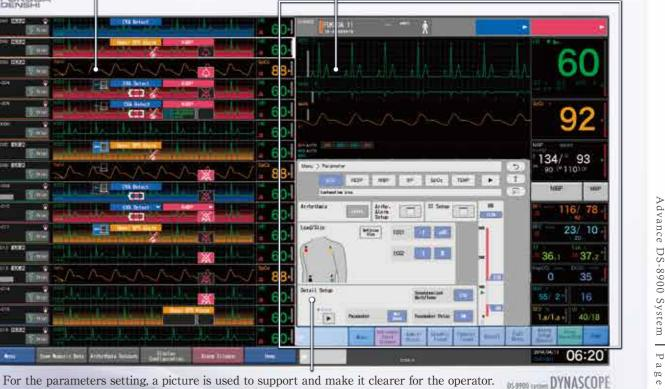


glance, grasp i t a l l



Shortcut keys that can be operated/accessed directly. With the shortcut operation, it allows you to quickly navigate to the suspend monitor screen and more.

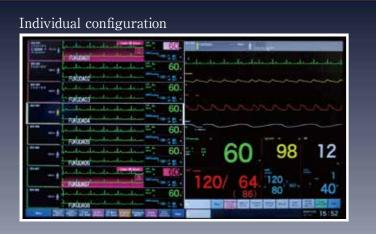






Graphical Interface

Examples of screen configuration



Beds configuration (3 + 4)



8 Beds configuration (4 + 4)



Beds configuration (8 + 1)



8 Beds configuration (2+6)

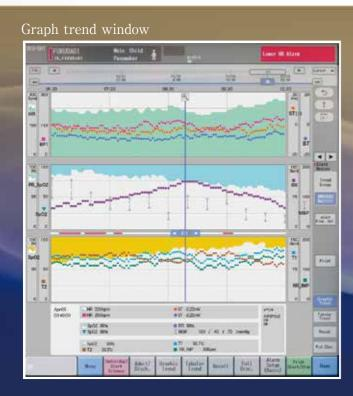


6 Beds configuration (8 + 8)

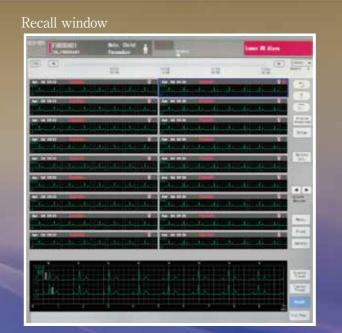


Examples of Review

DS-8900



				1		• *		-				-		Alera	
	0.8			,	12			12			2		UD.		
10	1-1	12.	-	-	46		-	-	-	++	-			4/8	9
-	68	1			- 10	- 7		- 1		- 4	1.44	-			8
		10.	10.	10	1.01	. 8.8	0.01	8.85	10	38					100
1		10	- 17	18.			10.	18	18	14	- 6.07	100	4.85		
and the other	-	-	-		-	-	-	-	-		-	-			
and the second	-	12	-2-	12		-2	-5	- 2-	- 21	1		-2	-2		10000
OTHER DRIVES	38	10	12	10	. 18.	18.	198.	18	19.	10	. 69.	58	-18.		i diara
	-				- 44	- 14	- 10		- 14	1	- 14				Server 1
12.000	25	1.				- 1					1	- 8			Adatar Obered
Realized in	-	. 41	41	. 11	1.4			4		1	-80	-			
1.00	28	1.40	- 10	11	1	17	te .	12	-12	÷.	22	12	1		line.
1.1906	38.		- 25	. 25.		- 94.	. 州.	100	- 84		- 88	- 244	- 10.		Taxanta and
		24	81.	20.	81.	22.	34		34	1	- 14	100	34		ine :
-															Contraction of the
															Print .
															An unt
															Carto Carto
															1444
															Viii
															1000
															(manual
														n n n	Pd 3m



Sophisticated Configuration

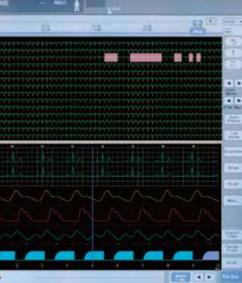
8 Beds configuration (full screen)

	la de	1	14	s.	¥.	44	de.	-le	ملعلم	44	-h-	de,		, ما م	4.	14	1	ROD.
	TOUGHET				1			-						4			1	198.4
		4.	4.	-l	-1-	4.			ملعلم			-			-1-	-1+	-	60.
	FUNCTION 2		1	-	1	1	-	-		-	-	-	-					
		-				-												60.
	FUKUDADI				1.	-	1	1	Fat-	- des		-		1.		-L-	-	60.
	Inches										1				ai.			POUL
		4.		de.	-la			_1.	L.L.	de.	.l.		-l-		d.			60.
	FUNCTION	4-	+-	14	4-	-	-	-			+-	-1	-	-	-	-11		
-+	da da	de.	.l.	_	-la	4	d.	_h	-della	-de	4.	4	-					60.
	- LOUDAR					-	-		-									
			-		÷		+-	-4-	- date		-							UN C
	- Foldmil					-			-				i.		-			60.
-	TOUTAGE	1																
3	- JI.	10	21	14	-	19	A		2									15:57

eds configuration (16 + 16

THE R & R. P. LEWIS CO., Name	606	**	1 - dende de de de de 20	60.
- In the standard standards	60.		1 - In de de de de de la set	60.
Contraction to the part of the	60.	-	and the device of the state of	60.
1 mile de de de de de -	60.	***		60.
	60.	-	a fair de de de de de de -	60.
the standards and and the	60.	-	and the standards and the	60.
Contraction (Section 1) 201	60	-	and a standard and a standard and	60.
Contrast test test test 25	60.		Indente de la de la serie -	60.
م ماريخ الم	60.	-	- Instanting and a second s	60
Contraction and the second	60.2	-	Contraction Pro-	60
+ the state of the local sector of the local s	60.	-	التي المركام عام عام العام العام و ا	60.
Contractor to the set	60.	-		60.
	60.	-	and the family of the family of the	60.
· A design of a second and a second of the	60			60.
· Contraction and Contract	60.		- Indiante de la 2ª	60.
· Contraction and a contract	60.		the state of the state of the state	60.
阿利許問罪罪軍軍國	H =	4		16:01

sclosure window



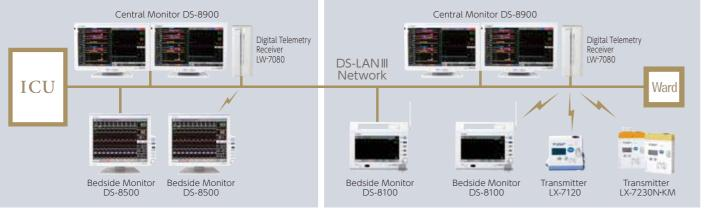


Wired/Wireless Network!

System Environment

Enables patient care under a flexible system environment

If the Central monitor is connected to DS-LAN, other bedside information from different wards can be viewed. The DS-8900 Series offers an optimum system for every institution.



*DS-8900 is only compatible with DS-LAN III.

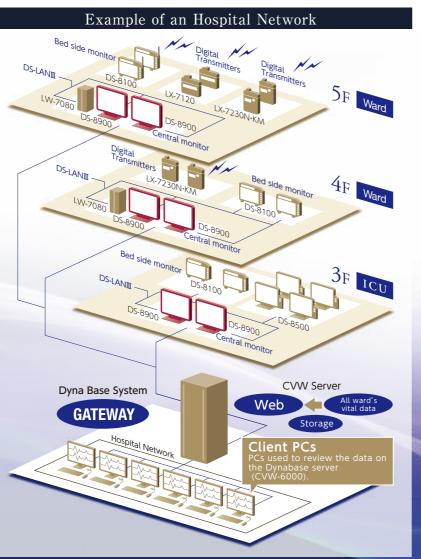
Access vital data from the web within the hospital.

D y n a **B** a s e cvw-6000

Stores patient data (patient information, waveforms, measurement values, alarms, etc) from Central Monitor(s) connected to the TCP/IP network.

Can access from anywhere within the hospital vital data.

Stored patient data on the DynaBase server can be reviewed from Web browser on client PCs connected to the TCP/IP network of the Hospital. Patient data can be stored not only during hospitalization but also following discharge from Hospital (default: 14 days after discharge).





Specifications

opeemea	10110						
Display Size	5	26 inch wide, Resolution 1920x1080 pixel					
Maximum num	nber of bed displayed	32 beds (1 waveform only)					
Maximum numbe	er of waveform displayed	32 waveforms per screen					
Displayed w	aveform time	17.5 sec (when no split in the centre, 25r					
Sweep	Circulatory System	12.5, 25mm/s					
Speed	Respiratory System	6.25, 12.5, 25mm/s					
Displayed wa	aveform method	Stationary trace					
Operation		Touch panel, mouse and remote control					
	Waveform	ECG, BP, SpO2, RESP, CO2, O2, AGENT, AWP, A					
Displayed Items*	Parameter	HR, ST, VPC, BP, SpO2, SpCO, SpMet, SpHb, PR GAS_O2, GAS_N2O, GAS_AGT, Vent(TVinsp, TV					
	Arrhythmia Event	Asystole, VF, VT, Slow VT, Run, Couplet,					
Full Disclosu	ire recording	Recording time: maximum 120 hours 64 wa					
Graph trend	d Items*	HR, ST, VPC, BP1 [°] 8, NIBP, SpO ₂ , SpCO, SpMet GAS_O ₂ , GAS_N ₂ O, GAS_AGT, Vent (TVinsp,					
Graph tren	d time	Recording time: 120 hours, displayed time					
List trend It	ems*	HR, ST, VPC, BP1 [°] 8, NIBP, SpO ₂ , SpCO, SpMe GAS_O ₂ , GAS_N ₂ O, GAS_AGT, Vent (TVinsp,					
List trend ti	me*	Recording time: 120 hours, displayed interval: 10 sec, 30 sec, 1, 2, 2.5					
CF card (fo	or data transfer)	FCF-128 (optional)					
Safety prot	ection Class	Class I equipment					
Dimensions	;	650 (W) ×242 (D) ×467 (H) mm It doesn't include the protrusions					
Weight		18kg					
Power supp	bly	AC100~240V 50/60Hz 90VA					

*Depends on the bedside monitor and telemetry device connected to the network. Also the displayed items depend on the equipment itself.

Option



The specifications and appearance are subject to change without notice.

m	m	ı/	s)	

AWF, AWV

R, RR, APNEA, NIBP, TEMP, CO2, SvO2, CCO, CCI, BT, 12ST, GAS_CO2, Vexp, MV, PEAK, PEEP, MEAN), SPIRO, BIS, rSO2

Pause, Bigeminy, Trigeminy, Frequent, Tachy, Brady

vaveforms

et, SpHb, PR, RR, APNEA, CO2, TEMP, SvO2, CCO, CCI, BT, GAS_CO2, TVexp, MV, PEAK, PEEP, MEAN), SPIRO BIS, rSO2

e: 20 sec, 1, 2, 4, 8, 12, 16, 24 hours

et, SpHb, PR, RR, APNEA, CO2, TEMP, SvO2, CCO, CCI, BT, GAS, CO2, TVexp, MV, PEAK, PEEP, MEAN), SPIRO, BIS, rSO2

.5, 5, 10, 15, 30, 60 min

CF-820